

KPI Volume of trains at borders RFC Rhine-Alpine 2021

Kris Van Crombruggen Joint TAG meeting RFC Rhine Alpine & RFC North Sea Mediterranean 29th March 2022













Agenda



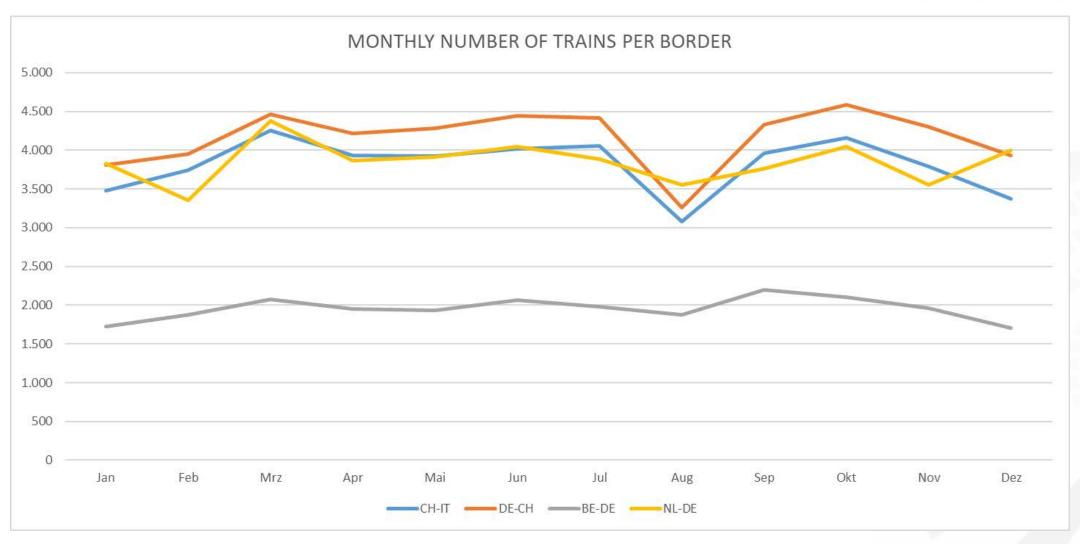


Volumes per country borders

Overall results for the whole corridor

Volumes per country borders





Volumes per country borders

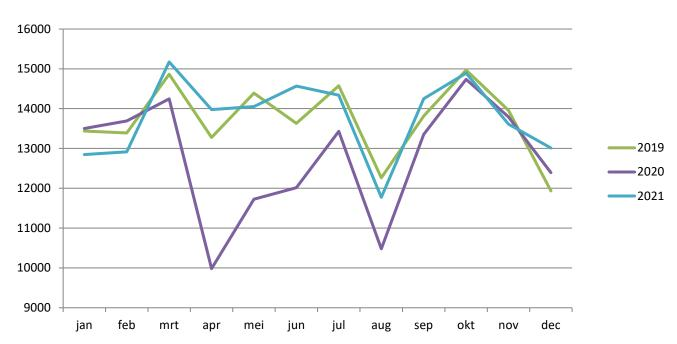


- NL-DE: 2021 was the busiest year ever, with an increase in traffic of 6,00% compared to 2020.
 Compared to 2019, traffic rose by 1,75%.
- **BE- DE**: At the Montzen border point, traffic increased by 19,1% compared to 2020. Compared the volumes of 2019, the growth amounts to 9,5%.
- DE-CH: Compared to 2020, traffic at the Basel border point traffic increased by 5,5% in 2021.
 However, when compared to the volumes of 2019, the result is a decrease of -3,7%.
- **CH-IT**: In 2021, at the Swiss-Italian border points, there was an increase in traffic of 7,2%, compared to 2020. However, when compared to the volumes of 2019, the result is a decrease of -3,00%.

Overall results for the whole corridor



Total all border points monthly



The general evolution in 2021 for the entire corridor, compared to 2020, was an increase in traffic of 7,84%.

When compared to the volumes of 2019 (without the impact of COVID) the volumes of 2021 show a slight decrease of -0,30%. It appears that in 2021, traffic has re-established itself to the level from before the COVID crisis.



ProRail

INFR/ABEL














Thank you for your attention!

