

Path Coordination System – usage and feedback



PCS: feedback

All PaPs can be ordered via http://pcs.rne.eu. Log-in can be received via RailNetEurope

What are your experiences so far with using the corridor functions in PCS?



How to apply for a PaP?

How to find back the PaPs in PCS?

- A direct search in PCS, using the 'Pre-constructed products' button
- Using the excel-file published on the website of the corridor; the PaP Ids or national reference numbers will ease access to the PaPs or PaP sections in PCS



Example:



RFC02PAP0025 (PaP ID)

1	2	3	4	5	6	7		path		Y Aub	ange	9	Aubange fr				pa	ith		Mon	t Saiı	nt Martin	Longuyon		
Мо	Tu	We	Th	Fr	Sa	Su	no	note	param	ап	st	dep	arr	st	dep	\boldsymbol{I}	no	note	param	arr	st	dep	arr	st	dep
	X	Х	X	X			30012		05INFRA03			0:32			00:34	Г	2MMB00		05RFF03			00:34	01:03		
	X	Х	X	X			30014		05INFRA03			1:06			01:08		2MMB01		05RFF03			01:08	01:29		
	Х	Х	X	Х			30016		05INFRA04			3:22			03:24		2MMB03		05RFF03			03:24	03:47		
	X	Х	Х	X			30018		05INFRA04			3:51			03:53	Г	2MMB04	Г	05RFF03			03:53	04:14		
	X	Х	X	X			30000		05INFRA04			6:20			06:22		2MMB06		OED EE03			06:22	06:48		
	Х	Х	Х	Х			30002		05INFRA03			7:16			07:18		2MMB07		05RFF03			97:10	07:43		
	X	Х	X	X			30004		05INFRA03			7:44			07:46	Τ	2MMB08	Т	05RFF05			07:46	08:07		$\overline{}$
X	X	Х	X	X			30006		05INFRA03			21:45			21:47		2MMB21		05RFF03			21:47	22:15		

2MMB08

(national reference number)

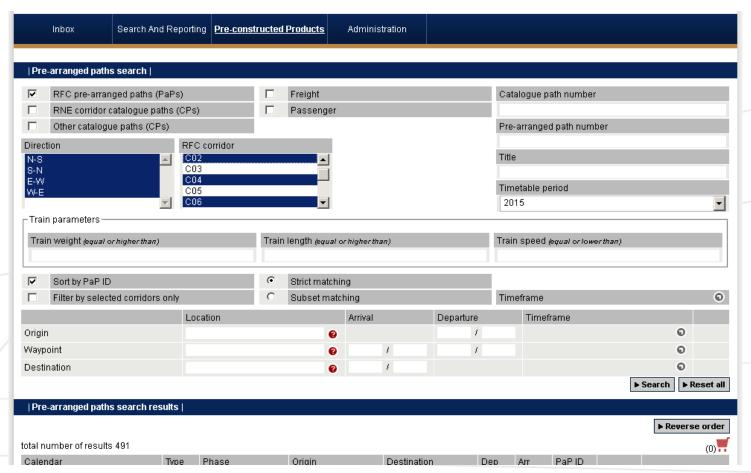
	1	2	3	4	5	6 7	7			Long	uyor	Ī	Thiony	/ille		pat			Thior	ville	Woippy			Metz				
1	Мо	Tu	We	Th	Fr	Sa S	u	no	note	param	arr	st	dep	arr	st	dep	no	note	param	arr	st	dep	arr	st	dep	arr	st	dep
		X	Х	X	X		Τ	2MMB00		05RFF03			01:03	01:55			2MMB00		05RFF03			03:02			03:25	03:33		
		X	Х	X	X			2MMB01		05RFF03			01:29	02:11			2MMB01		05RFF03			02:41			03:01	03:08		
		X	Х	X	X		1	2MMB03		05RFF03			03:47	04:32			2MMB03		05RFF03			05:08			05:30	05:39		
		X	Х	X	X		Τ	2MMB04		05RFF03			04:14	04:56			2MMB04		05RFF03			14:02			14:23	14:30		
		X	Х	X	X			2MMB06		05RFF03			06:48	07:40			2MMB06		05RFF03			08:15			08:40	08:47		
	X	X	Х	X	X		1	2MMB07		05RFF03			07:43	08:33			2MMB07		05RFF03			12:57			13:18	13:31		
		X	Х	X	X		Т	2MMB08		05RFF05			08:07	08:46			2MMB08		05RFF05			08:46			10:38	10:45		
	X	X	Х	X	X			2MMB21		05RFF13			22:15	22:59			2MMB21		05RFF13			23:30			23:53	00:02		



1	2	3 4 5 6					path				Metz			Strasbourg			path			trasl	oourg	Bale-Saint-Jean Fr			path			Base	St Johann Gr	Basel SBB RB I	
M	Tu	We	Th	Fr	Sa Sı		no	note	param	arr	st	dep	arr	st	dep	no	note	param	arr	st	dep	arr	st	dep	no	note	param	arr s	t dep	arr	st dep
Г	X	Х	Х	X		2MI	MB00		05RFF03			03:33	06:37			2MMB00		05RFF03			06:37	08:50			2MMB00		05SBB01		08:50	09:12	
	X	Х	X	х		2MI	MB01		05RFF03			03:08	05:43			2MMB01		05RFF03			05:43	08:20			2MMB01		05SBB01		08:20	08:42	
	X	Х	Х	Х		2MI	MB03		05RFF03			06:45	09:37			2MMB03		05RFF03			09:37	11:30			2MMB03		05SBB01		11:30	11:55	
Г	X	Х	Х	Х		2MI	MB04		05RFF03			14:30	16:40			2MMB04		05RFF03			16:40	19:55			2MMB04		05SBB01		19:55	20:24	
	X	Х	X	Х		2MI	MB06		05RFF03			08:47	11:21			2MMB06		05RFF03			11:21	13:10			2MMB06		05SBB01		13:10	13:32	
X	X	Х	X	х		2MI	MB07		05RFF03			13:29	15:56			2MMB07		05RFF03			15:56	18:26			2MMB07		05SBB01		18:26	18:49	
Г	X	Х	Х	Х		2MI	MB08		05RFF05			10:45	14:54			2MMB08		05RFF05			14:54	16:50			2MMB08		05SBB01		16:50	17:12	
	X	Х	X	Х	X	2MI	MB21		05RFF03			00:08	02:49			2MMB21		05RFF03			02:49	04:28			2MMB21		05SBB01		04:28	04:50	



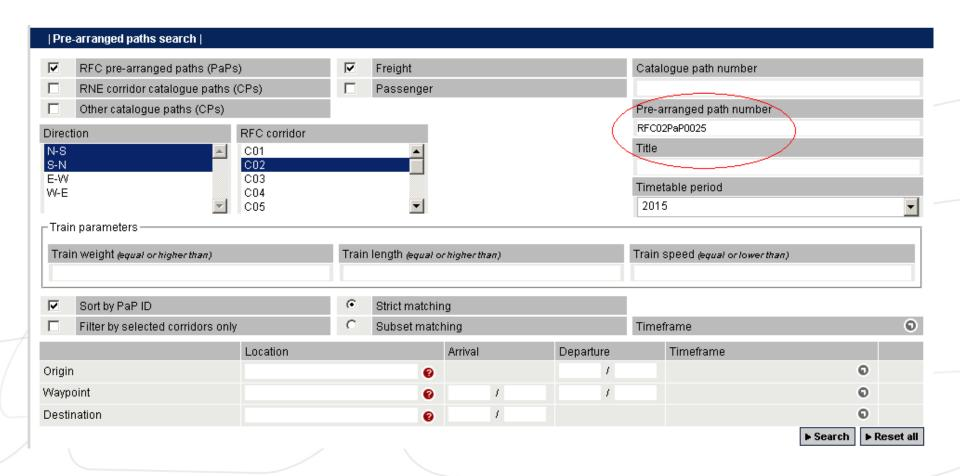
General Search



- RFC2, RFC1, RFC4 : NS/SN
- RFC6: EW/WE
- It is possible to select multiple directions or corridors



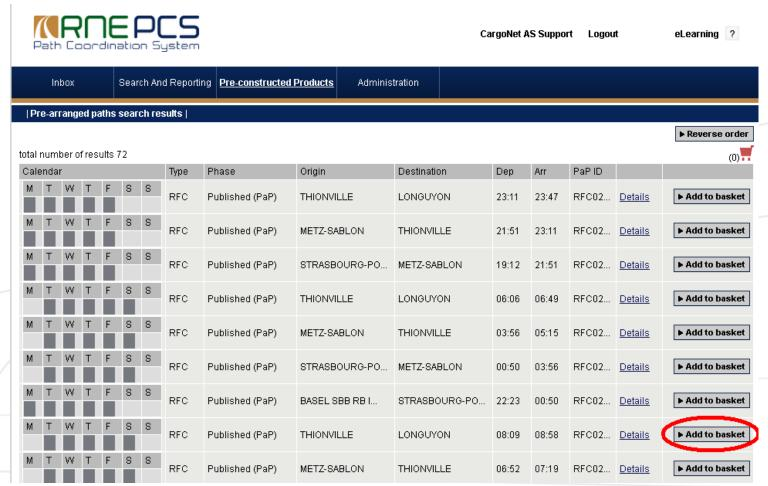
Detailed Search



Usage of PaP Id or national reference number



Choosing the PaP



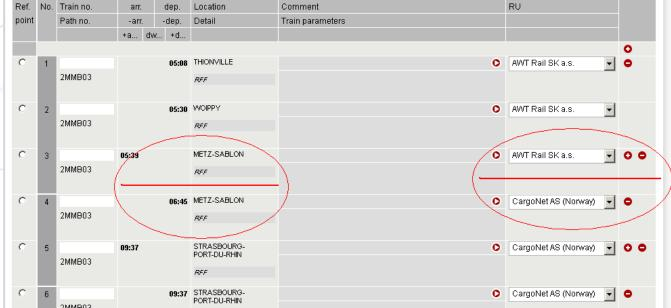
→ Add each PaP section you need to your basket



Choosing your partner companies



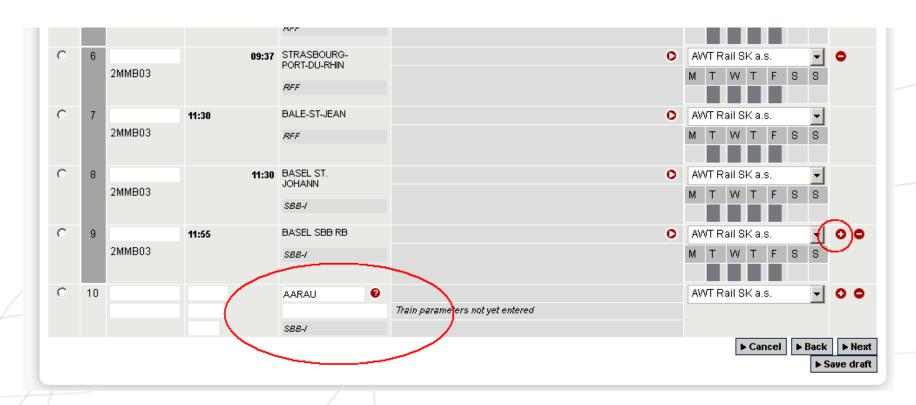
Who does what?





rail freight

Add feeder/outflow sections

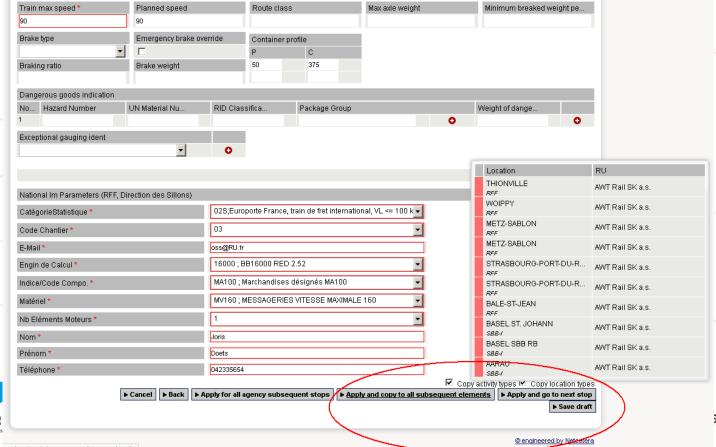


The C-OSS is your single point of contact for all PaP sections AND all feeder/outflow sections to your requested PaPs



Next Steps (1)

- Indicate calendar
- Add train parameters
 - Possibility to create a template to be used on multiple requests





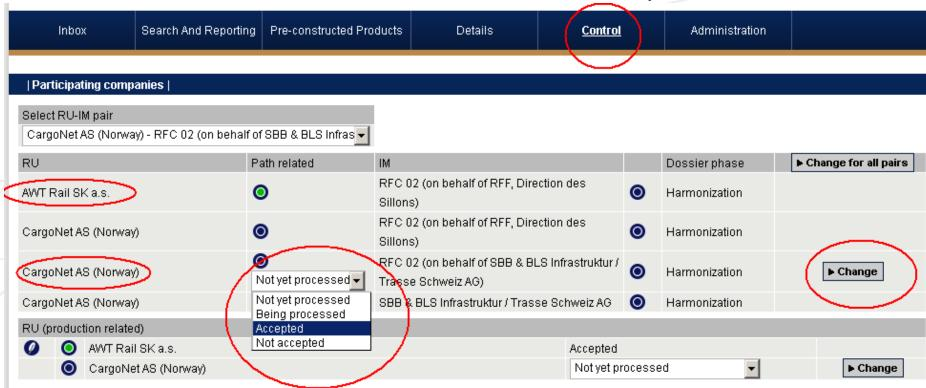
ail freight

Next Steps (2)

Create your dossier!

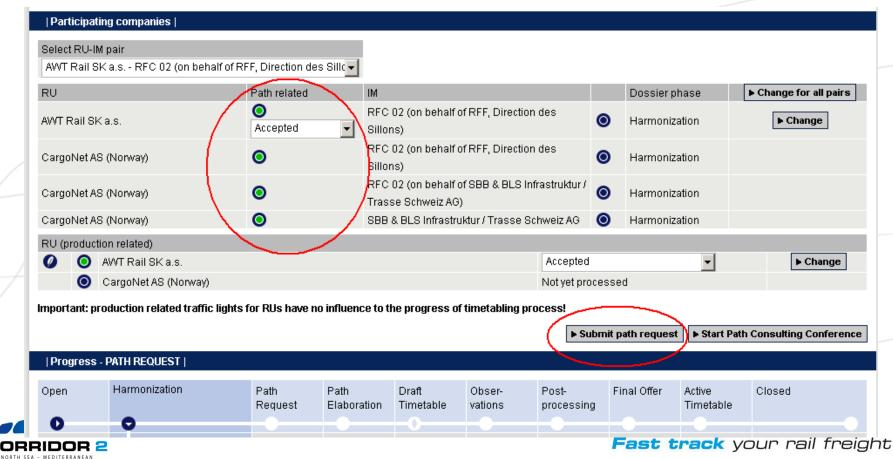
Important: production related traffic lights for RUs have no influence to the progress of timetabling process!

- All the parties have to approve the dossier
- → The leading partner (who created the dossier) can submit the dossier to the C-OSS in question



Next Steps (3)

- When approving a dossier while parameters are still missing, the system will let you know and offer direct links to where to insert these missing details
- Your partner will be notified if you accepted the dossier
- If all lights are green = submit the PaP request to the C-OSS



Next Steps (4)

- The C-OSS will treat the request from origin to destination
- You will be informed via PCS and e-mail
- If you have any questions, the C-OSS will be your single point of contact → the C-OSS coordinates with all IMs /ABs

oss@rfc2.eu





INFR/ABEL

Right On Track









ACF

Head Office 9, place de la Gare

Contacts

L-1616 Luxemburg

Permanent Team Office

13, Avenue Fonsny B-1060 Brussels

www.rfc2.eu





